



SAFARI DRIVER TRAINING COURSES UPDATE

Before approaching DCT



- Obtain NOC letter from RTA (Approval to have Tourism training)
- <u>https://www.rta.ae/wps/portal/rta/ae/ho</u> <u>me/rta-services/service-</u> <u>details?serviceId=3704263</u>



 Provide English language certificate from any approved language center in the UAE (minimum score required = Upper Intermediate) or a copy of international English test (ILETS 5.0, TOFEL, Level 82).

Before approaching DCT



- Obtain valid Dubai Police clearance certificate. You can apply for it through below link:
- <u>https://www.dubaipolice.gov.ae/wps/portal/home/s</u> ervices/individualservicescontent/goodconductcert ificatecatalog



• Obtain no objection letter duly sealed and signed from tourism company in UAE addressed to DET.

Before approaching DCT

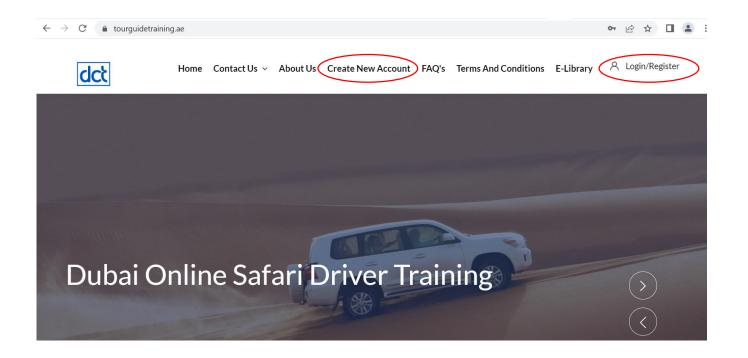
• A valid Emirates ID and residence visa in UAE is mandatory at the time of application.



• Personal Photograph (*Passport size*) to be uploaded in the account profile



Login to your account on Tour guide platform https://www.tourguidetraining.ae/



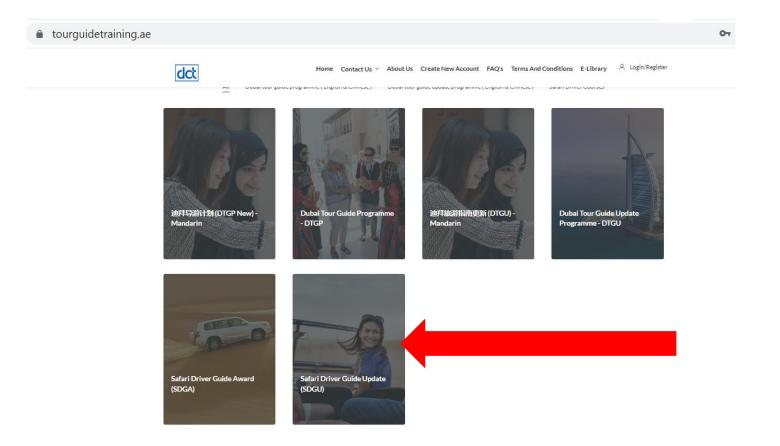
Important Note:

- Ensure that your photo with white background is uploaded in your profile (<u>https://www.tourguidetraining.ae/user/edit.php</u>)
- · Tour guide documents will get rejected if profile photo is not uploaded in the

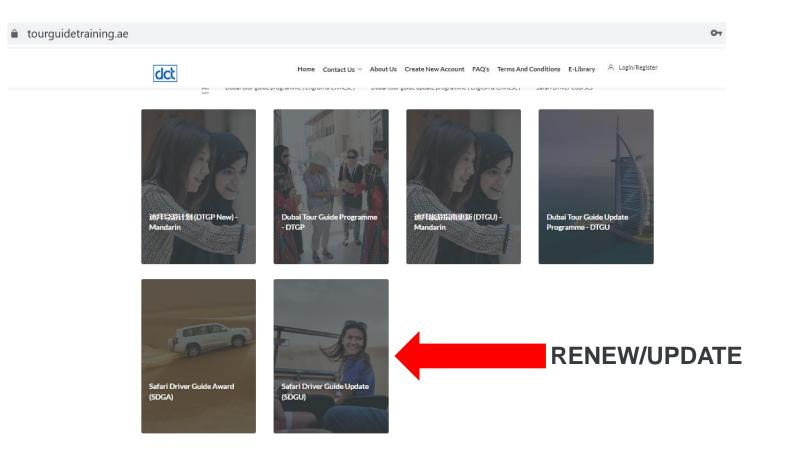
system



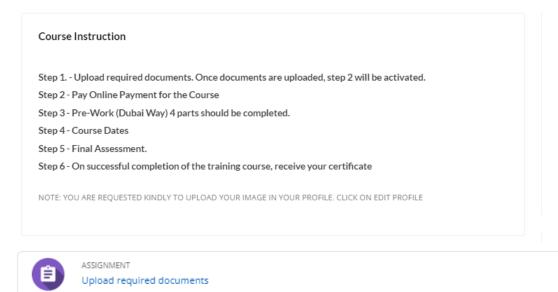
Click on the Desert Safari Guide Training Programme and follow the steps:



Select the required course (SDGA for New) or (SDGU for Renewal)



Step 1 – Follow the instructions and upload required documents into ONE PDF document.



You are required to upload the following documents into ONE scanned PDF. Emirates ID (Both Side). Tourism Guide Permit (RTA approval letter). NOC from tourist company addressed to DTCM, stamped and signed by Authorized person Dubal Police Clearance. English certificate is required with level Intermediate which's equal A.2.3 as CEF (Certificate European Framework) Passport size Photo (To be uploaded in the account Profile) Once your files are uploaded, the documents will be checked and verified by our team and you will be notified via email to proceed to the next step.

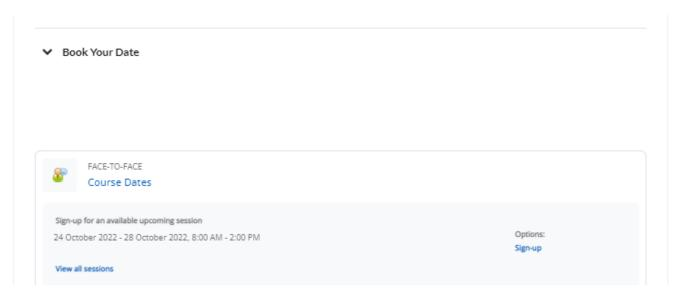
Step 2 – Pay online – to attend the training.

1972	SDGEPAY
	Pay Online Payment for the Course

Step 3 – Dubai Way Programme; you should complete all parts of the Dubai Way course, when Dubai Way is Marked as complete then you will proceed for the step 4.



Step 4 – Book your preferred date of the course (as per the calendar training schedule in the system).



Step 5 – Desert Safari Assessment - On successful completion of all training and assessment stages, receive your e-Certificate.

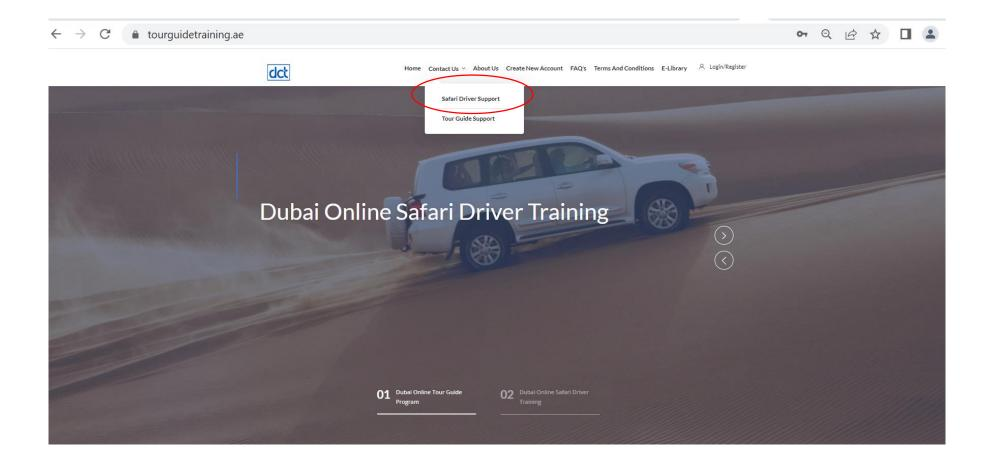
Step 6 – RTA Approval – Once you have successfully passed in Final Assessment our team within 24 working hours will updated the RTA system, you will be notified via email that your license status has been updated in RTA system

COURSE FEES PAYMENT:

Total Training programme fee **AED 520** Retake fees **AED 220** (UAE Dirhams Two Hundred Twenty only) for the assessment.

Online payment only via https://www.tourguidetraining.ae/

Contact Us:



Contact Us:

d	Home Contact Us -> About Us Create New Account FAQ's Terms And Conditions E-Library -> Login/Register
	SAFARI DRIVER SUPPORT REQUEST Home / Site Pages / Safari Driver Support R
	PAGE Safari Driver Support Request

How Can We Help?

Want to get in touch with us or have a question? Fill out this form. We will get back to you within 24 hours.

Name	Email		
Subject)		
Enter your message			
	10		
I'm not a robot			
Send			